Closed Frame LED Sockets (Light Emitting Diode)

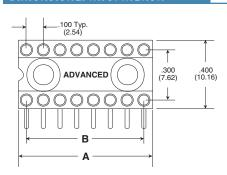
Table of Models



Description: Closed Frame LED Sockets (RDL) Material: High Temp. Liquid Crystal Polymer (LCP)

Index: -40°C to 260°C (-40°F to 500°F)

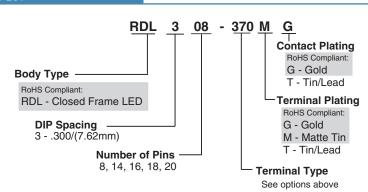
Dimensional Information



Part Number	# of Pins	Α	В
RDL308-XXXMG	8	.395	.300
		(10.03)	(7.62)
RDL314-XXXMG	14	.695	.600
		(17.65)	(15.24)
RDL316-XXXMG	16	.795	.700
		(20.19)	(17.78)
RDL318-XXXMG	18	.895	.800
		(22.73)	(20.32)
RDL320-XXXMG	20	.995	.900
		(25.27)	(22.86)


XXX denotes terminal type

How To Order



Note: Terminals plated with Matte Tin are available only with Gold plated contacts.

DIP Sockets



Features:

- Right angle design allows readable position of LED on PCB.
- Multiple finger contact for reliability.
- Tapered entry for ease of insertion.
- Closed bottom sleeve for 100% anti-wicking of solder.

Specifications:

Terminals:

Brass - Copper Alloy (C36000) ASTM-B-16

Contacts:

Beryllium Copper (C17200) ASTM-B-194

Plating:

RoHS

Compliant Pb Free G - Gold over Nickel

M - Matte Tin over Nickel

T - Tin/Lead over Nickel

Gold per ASTM-B-488 Matte Tin per ASTM545-97 Tin/Lead per MIL-P-81728 Nickel per QQ-N-290



5 Energy Way, West Warwick, RI 02893 USA Tel: 800.424.9850 | 401.823.5200 Fax: 401.823.8723 info@advanced.com | www.advanced.com Catalog 16A